Features

Regulated

Converters

Description

- Long 5 Year Warranty
- 2MOPP/250VAC
- . Suitable for built in Class II Applications
- Wide Input Voltage Range (85-264VAC)
- Low Leakage Current (<75µA)

The RACM65 is a compact 3" x 2" high efficiency AC/DC power supply with 2xMOPP safety

approval for medical applications. These space saving enclosed power supplies have an universal input voltage range (85-264VAC), 4kVAC isolation, require no minimum load and can be used at ambient

temperatures of between -40°C and +85°C. The 5V, 12V, 15V, 24V or 48V output voltages are fully protected and have tolerances of less than $\pm 0.2\%$ over the entire input

voltage range and less than $\pm 0.5\%$ over the entire load range. The output voltage can be trimmed over a $\pm 10\%$ range. The RACM65 series is certified to medical safety standard IEC/ES/EN-60601-1 3rd Edition and feature BF rated outputs with less than 75µA leakage current. It has

Input

Voltage Range

(VAC)

85-264

85-264

85-264

85-264

85-264

Output

Voltage

(VDC)

5

12

15

24

48

Output

Current

(A)

10

5.42

4.34

2.71

1.36

Efficiency

typ.

(%)

90

92.5

93.5

93.5

93

5000m Operation

a built-in Class B EMI filter and comes with a 5 year warranty.

• -40°C to +85°C Operating Temperature



RACM65

65 Watt Enclosed & Open Frame Case Style Single Output











Model Numbering

Selection Guide

Part

Number

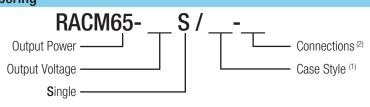
RACM65-05S (1,2)

RACM65-12S (1,2)

RACM65-15S (1,2)

RACM65-24S (1,2)

RACM65-48S (1,2)



Notes:

Note1: Case Style: without suffix, standard enclosed case

add suffix "/OF" for open frame style

Note2: Connections: without suffix, standard connection with connector

with suffix "-ST" connection with screw terminals

Examples:

RACM65-12S = 12Vout, standard enclosed case RACM65-48S/OF = 24Vout, open frame style

RACM65-15S/OF-ST = 15Vout, open frame style with screw terminal connection



IEC/EN-60601 Certified ANSI/AAMI ES-60601 Certified EN-55011 EN-55022

www.recom-power.com REV.: 3/2016 MED-1



Series

Specifications (measured at Ta= 25°C, 250VAC, full load and after warm-up)

BASIC CHARACTERISTICS				
Parameter	Condition	Min.	Тур.	Max.
Input Voltage		85VAC 100VDC ⁽³⁾	230VAC	264VAC 370VDC
Input Current	115VAC, fullI load 230VAC, fullI load			1.6A 0.9A
Inrush Current	cold start, 230VAC			60A
Input Power @ No Load				0.11W
Input Frequency Range	AC Input		50/60Hz	440Hz (3)
Start-up Time				1 Second
Rise Time			20ms	
Hold up Time	115VAC, full load		16ms	
Minimum Load				0%
Operating Frequency Range	5VDC, 230VAC others, 230VAC		60kHz 120kHz	
Output Ripple and Noise (measured @ 20MHz BW)	5VDC, 12VDC and 15VDC with 10μF/25V MLCC 24VDC, with 1μF/50V MLCC 48VDC, with 0.1μF/100V MLCC		75mVp-p 75mVp-p 150mVp-p	

Notes:

Note3: Confirmed performance, but not covered in certificates. 100V inpult voltage with derating.

RACM65-24

40

20

85

100

115

130

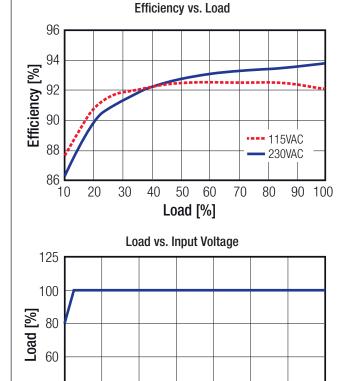
145

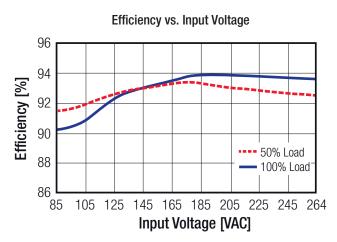
Input Voltage [VAC]

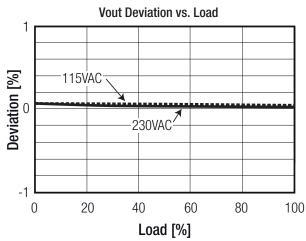
160

175

264









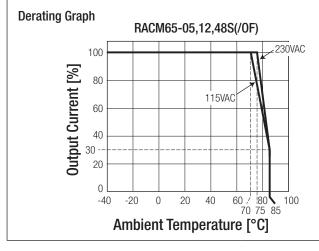
Series

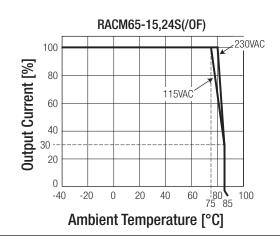
$Specifications \ \ (\text{measured at T}_{a}\text{= }25^{\circ}\text{C},\ 250\text{VAC},\ \text{full load and after warm-up})$

REGULATIONS		
Parameter	Condition	Value
Set Voltage Accuracy	230VAC, full load	±1%
Line Voltage Regulation	low line to high line, full load	±0.2%
	0% to 100% load 5VDC	±0.7%
Load Voltage Regulation	others	±0.5%
Load Voltage Regulation	10% to 90% load 5VDC	±0.6%
	others	±0.4%
Output Voltage Trim	on-board trimpot.	±10%
Transient Peak Deviation	load step from 50% - 75% change at 2.5A/µs	3% Vout max.
Transient Recovery Time	load step from 50% - 75% change at 2.5A/µs	600µs typ.

PROTECTIONS		
Parameter	Condition	Value
Input Fuse	internal line neutral	T3.15A / 250VAC, slow blow type T3.15A / 250VAC, slow blow type
Short Circuit Protection (SCP)		continuous, auto-recovery
Over Load Protection (OLP)	% of lout rated (Hiccup)	145% typ.
Over Voltage Protection (OVP)	% of Vout nominal (Latch off)	125% min / 140% max.
Isolation Voltgage (2MOPP insulation)	I/P to O/P I/P to Chassis, O/P to Chassis working voltage	4kVAC / 1 minunte 2.5kVAC / 1 minute 250VAC / continuous
Means of Protection		2MOPP
Leakage Current	264VAC	75μA max.
Medical Device Classification		Type BF applied device
Internal Clearance Creepage	I/P to O/P I/P to O/P	8mm min. 8mm min.
Isolation Resistance	500VDC	100M Ω min.
Insulation Grade		Reinforced Insulation

ENVIRONMENTAL		
Parameter	Condition	Value
Operating Humidity	non-condensing	5% to 95% RH
Temperature Coefficient		±0.02% / °C
Operating Temperature Range	with derating	-40°C to +85°C
Operating Altitude		5000m max.
MTBF	according to MIL-HDBK-217F, full load, +25°C	1494 x 10 ³ hours





www.recom-power.com REV.: 3/2016 MED-3



Series

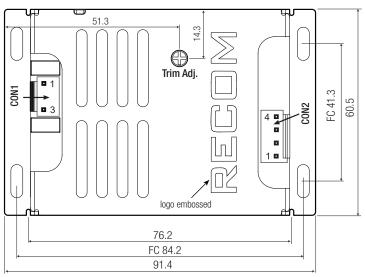
Specifications (measured at Ta= 25°C, 250VAC, full load and after warm-up)

SAFETY AND CERTIFICATIONS		
Certificate Type	Report / File Number	Standard
IFC/FNI Madical Cafety (CD Calagra)		IEC60601-1, 3rd Edition, 2012
IEC/EN Medical Safety (CB Scheme)	151101302	EN60601-1, 3rd Edition, 2014
ANSI/AAMI Medical Safety		ES60601-1, 2012
Rick Managment	151101301 2037	ISO 14971:2007
Risk Managment	131101301_2037	EN ISO 14971:2012
EMC Compliance	Condition	Standard / Criterion
EMI Standard		EN55011 + EN55022 + FCC18, Class B
ESD	Air ±8kV; Contact ±6kV	EN61000-4-2, Criteria A
Radiated Immunity	20V/m	EN61000-4-3, Criteria A
Fast Transient	±2kV	EN61000-4-4, Criteria A
Surge	L-N ±1kV and L-GND/N-GND ±2kV	EN61000-4-5, Criteria A
Conducted Immunity	20Vr.m.s	EN61000-4-6, Criteria A
Power Frequency Magnetic Field	10A/m	EN61000-4-8, Criteria A
Harmonic Current	full load	EN61000-3-2, Class A
Voltage Flicker		EN61000-3-3
Shock		IEC60068-2-27
Vibration		IEC60068-2-6
	30% 500ms	EN60601-1-2, Criteria A
Dip and laters enting 220/AC FOLIZ	60% 100ms	EN60601-1-2, Criteria A
Dip and Interruptions, 230VAC 50Hz	>95% 10ms	EN60601-1-2, Criteria A
	>95% 5000ms	EN60601-1-2, Criteria B

DIMENSION and PHYSICAL CHARACTERISTICS		
Parameter	Туре	Value
Dealage Dimension (LyMyd)	Enclosed Case	91.4 x 60.5 x 33.3mm
Package Dimension (LxWxH)	Open Frame	76.2 x 50.8 x 26.5mm
Dealyaga Waight	Enclosed Case	172g
Package Weight	Open Frame + "-ST" Version	137g
Case Material	enclosed case	Aluminum

Dimension Drawing Enclosed Case (mm)

Top View



AC Input Connector (CON1)

Pin#	Terminal	Mating Housing
1 AC/N	Molex KK156	Molex KK156
3 AC/L	(SD-2478)	(09508031)

DC Output Connector (CON2)

Pin#	Terminal	Mating Housing
1,2 V-	Molex KK156	Molex KK156
3,4 V+	(SD-2478)	(09508041)

Continued on next page

MED-4

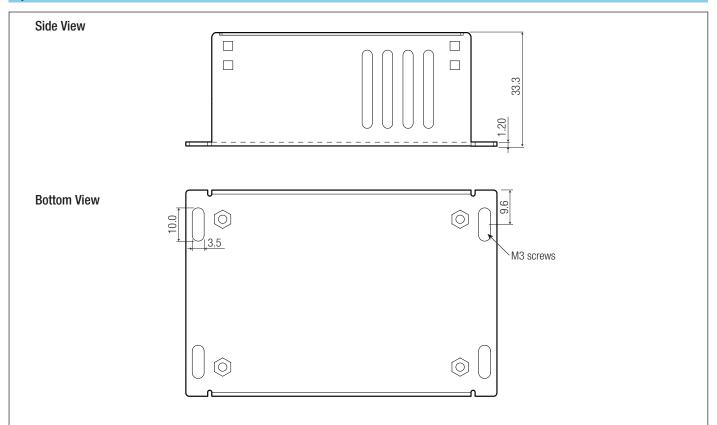
REV.: 3/2016

www.recom-power.com



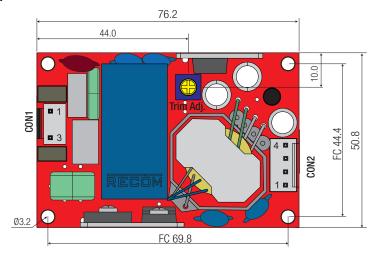
Series

Specifications (measured at Ta= 25°C, 250VAC, full load and after warm-up)



Dimension Drawing Open Frame (/OF) (mm)

Top View

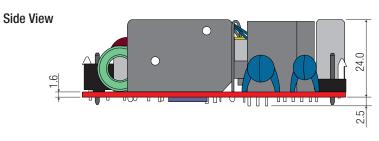


AC Input Connector (CON1)

Pin#	Terminal	Mating Housing
1 AC/N	Molex KK156	Molex KK156
3 AC/L	(SD-2478)	(09508031)

DC Output Connector (CON2)

Pin#	Terminal	Mating Housing
1,2 V-	Molex KK156	Molex KK156
3,4 V+	(SD-2478)	(09508041)



continued on next page

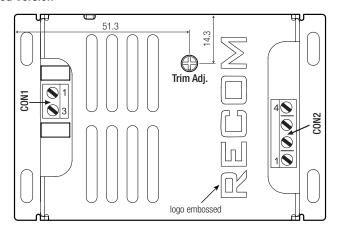


Series

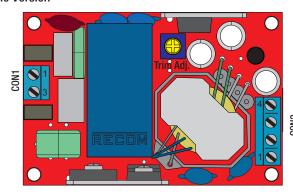
Specifications (measured at Ta= 25°C, 250VAC, full load and after warm-up)

Screw Terminal Connection "-ST"

Enclosed Version



Open Frame Version



AC Input Connector (CON1)

Pin#	Screw Terminal
1 AC/N	ETB30
3 AC/L	(EK381V)

DC Output Connector (CON2)

Pin#	Screw Terminal
1,2 V-	ETB30
3,4 V+	(EK381V)

PACKAGING INFORMATION			
Parameter	Туре		Value
Packaging Dimension (LxWxH)	cardboard box	enclosed case	111.0 x 94.0 x 51.0mm
		open frame	120.0 x 80.0 x 85.0mm
Packaging Quantity			1pcs
Storage Temperature Range			-40°C to +85°C