Tyco / Electronics
Raychem Circuit Protection

308 Constitution Drive Menlo Park, CA 94025-1164 Phone: 800-227-4856 FAX 800-227-4866

PolySwitch® PTC Devices

Overcurrent Protection Device

PRODUCT: TSM600-250

DOCUMENT: SCD 24938

PCN: 244012 REV LETTER: B

REV DATE: APRIL 16, 2002

PAGE NO.: 1 OF 1

Specification Status: RELEASED

Max Electrical Rating at 20°C

Operating Voltage: 250V_{DC} Fault Voltage: 600V_{RMS} Interrupt Current: 3A_{RMS}

Lead Material: Tin plated brass

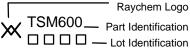
Configuration: Two PPTC devices per

TSM600 part

Case Material: Nylon Resin (UL94 V-0)

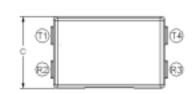
1000V dielectric rating

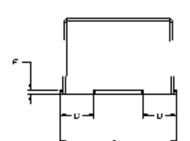




Terminal Description:

T1 = Tip In T4 = Tip Out R2 = Ring In R3 = Ring Out





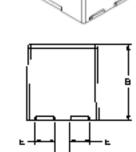


TABLE I. DIMENSIONS:

	Α		В		С		D		E		F		G	
	MIN	MAX												
mm:	17.0	17.6	11.2	11.7	10.4	11.2	4.8	5.2	2.5	2.8	0.6	1.0	2.0	3.1
in:	(0.671)	(0.691)	(0.440)	(0.460)	(0.410)	(0.440)	(0.187)	(0.203)	(0.099)	(0.111)	(0.022)	(0.038)	(0.080)	(0.122)

TABLE II. PERFORMANCE RATINGS @ 20°C (unless otherwise noted):

	IHOLD (mA)		RI	TIME TO TRIP @ 3 A (Seconds)		OPERATING TEMPERATURE (°C)		Tripped state Power Dissipation			
	20°C	60°C	R MIN	R TYP	R _{1 MAX} *	TYP	MAX	MIN	MAX	@ 250V (Watts) TYPICAL	
l	250	140	1.0	3.5	7.0	0.8	6	-40	85	2	

^{*} Maximum device resistance, measured 1-hour post reflow or post trip.

Additional Ratings @ 20°C

Resistance Matched: 0.5 Ohm measured 24 hours after Storage Temperature: -40° to 85° C

reflow installation

Line Balance: 0.5 Ohm, 59 dB @ 4 kHz minimum*** Storage Humidity: Per IPC/JEDEC J-STD-020A

Level 2a

Agency Recognition: UL, CSA Reference Documents: PS300

Precedence: This specification takes precedence over documents referenced herein.

Effectivity: Reference documents shall be the issue in effect on the date of invitation for bid.

^{**} Resistance per PPTC device.

^{***}Tested in accordance with IEEE 455 with a device having a series longitudinal balance value of at least 60dB