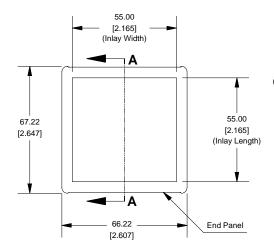
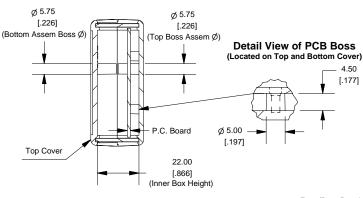
2

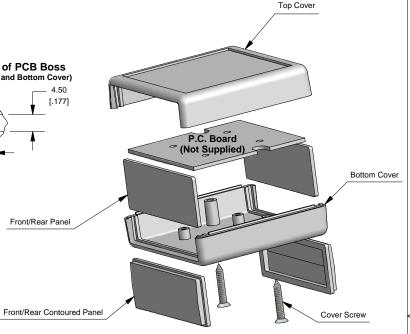
#### **Top View of Assembly**



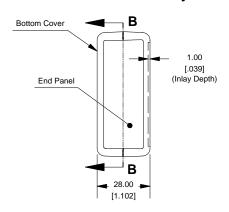
### SECTION A-A (Side View Inside Assembly)



## **Hand Held Instrument (1593K)**



### **End View of Assembly**



Front/Rear Panel (Dashed Line Indicates Viewing Area)

[2.253] (Viewing Area)

59.50

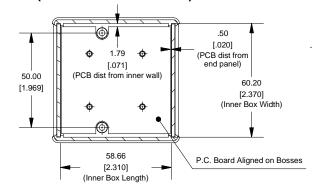
[2.343]

20.96

[.825]

(Viewing Area)

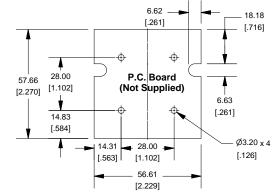
# SECTION B-B (Inside of Bottom Cover)



#### NOTE

Purchased assembly includes top and bottom cover, front and rear plastic panels (2 types - flat and contoured) and 2 cover screws.

Maximum	P.C.	<b>Board</b>	Size



PART NUMBERS				
1593K Enclosure				
Black Enclosure	1593KBK			
Grey Enclosure	1593KGY			
ACCESSORIES				
Cover Screws (Pkg 100)				
[#4 x 7/8" self-tapping oval head (22.2mm)]	1593KS100			
P.C. Board Screws	1593ATS50 (Pkg 50)			
[#4 x 1/4" self-tapping (6.4mm)]	1593ATS100 (Pkg 100)			
Belt or Pocket Clip	1599CLIP (Black)			
Beit of Pocket Clip	1599CLIPGY (Grey)			
Infrared Panels (Pkg 10)	1593PIR10			



www.hammondmfg.com

2

22.70

[.894]

[.067]

 $\Delta$